

3x2m U-shape Lightbox Exhibition Stands User Instructions

850mm

This stand is made up of the following connected frames:

6 x 850mm wide frames

1 x 1000mm wide frame

850mm

850mm

850mm

FRAME CONNECTORS INCLUDED IN YOUR PACKAGE: 4 x Straight frame connectors – Use these to join lightboxes in a straight

Assemble individual frames & position as below. Link frames using the connectors shown right. Refer to page 5 for linking the LED lighting strips to the transformers

1000mm



line. These secure at the top of the frame.

B 6 x 90 degree frame connectors – Use these to connect two lightboxes together in an L-shape at the rear of the frame



Clear plastic joining clips – These clips secure frames together along the front joins. Push-fit several clips per join



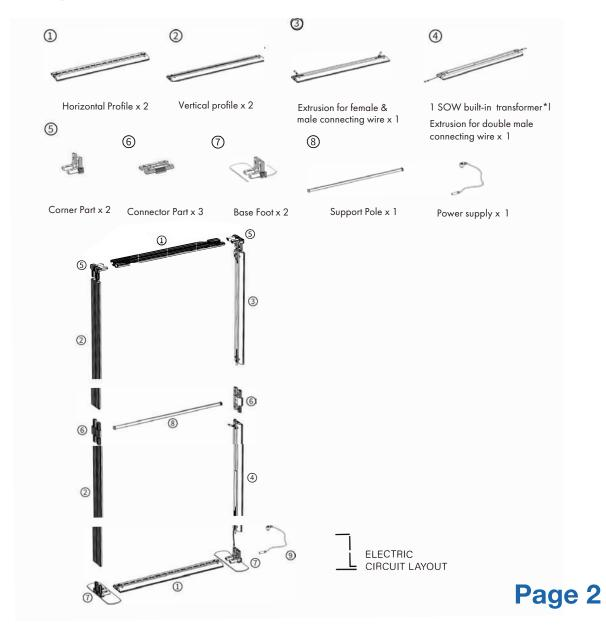
Please refer to page 5 for advice on linking lighting strips to transformers

850mm

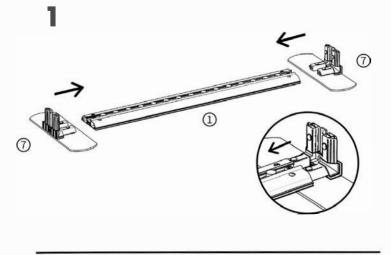
850mm



Lightbox Exhibition Stands User Instructions - 850mm & 1000mm (w)



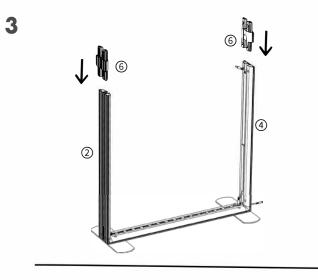
E: sales@popup-stands-uk.co.uk T: 0116 2047757

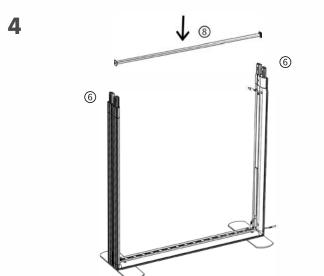


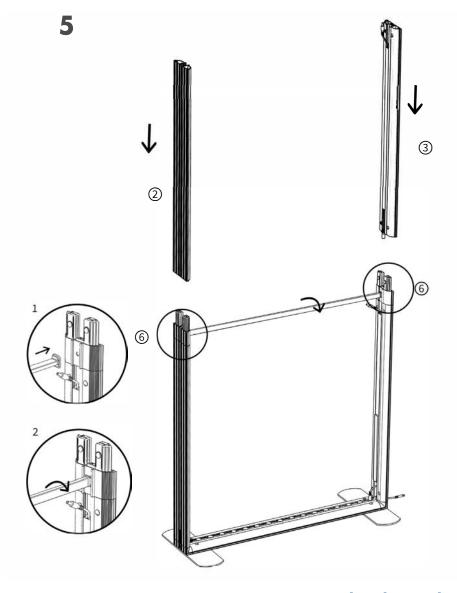




Lightbox Exhibition Stands User Instructions - 850mm & 1000mm (w)





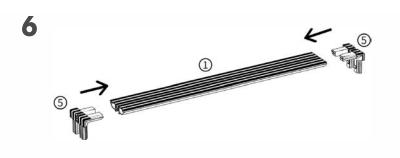


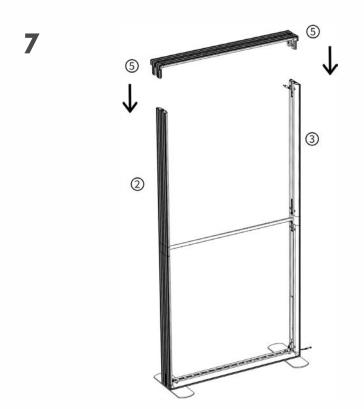
Page 3

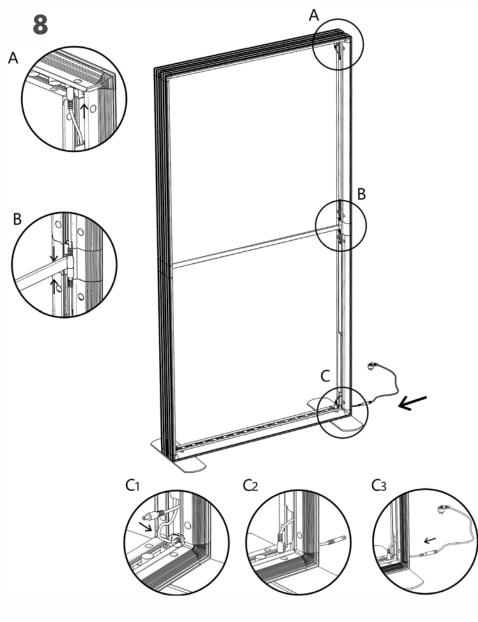
www.popup-stands-uk.co.uk



Lightbox Exhibition Stands User Instructions - 850mm & 1000mm (w)



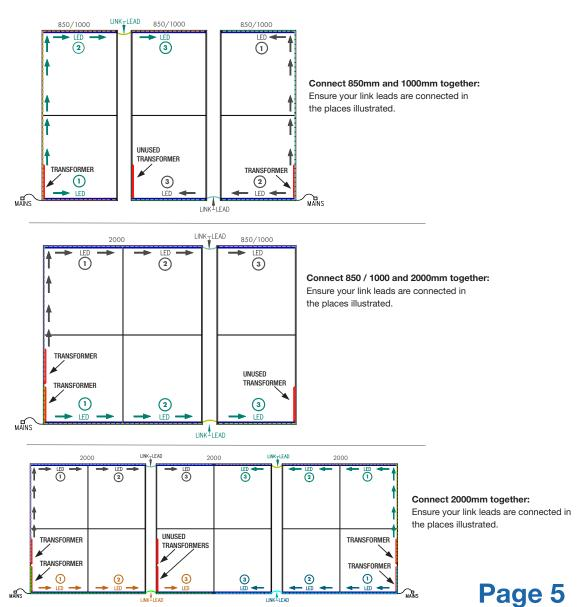




Page 4



Connecting LED Lighting Strips - Lightbox Exhibition Stands



Important Info:

Each transformer supports up to 3 linked LED lighting strips if mixing 850 & 1000mm sizes (supports 4 if all 850mm). All lightboxes are supplied with the necessary joining cables as standard. See setup illustrations below.

Note:

The 2000 and 3000mm wide lightboxes are supplied with a pair of transformers powered by one plug (2x circuits of max 150w each).



Transformers max 150w each 850mm long LED strip - 36w each 1000mm long LED strip - 45w each